

Customer Information Sheet LUNOS Silvento V

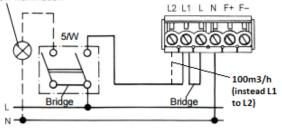
Product information:

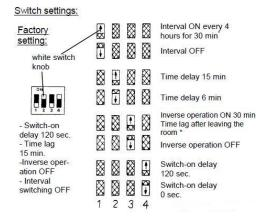
The Silvento is one of the quietest and most economical extraction fans in the world. Especially the V which comes without housing and can be installed in suspended ceilings and walls. You can choose between a flush or surface housing. You can switch between 3 airflows (30, 60, 100 m³/h).

How to Control:

() • One-step operation, switchable to 60 m³/h or 100m³/h (Ventilator types ... 30/60)



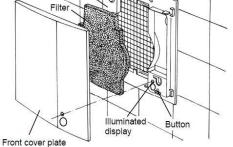




Filter replacement:

Ventilator with movement detector:

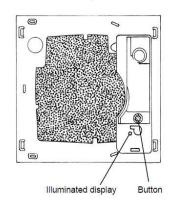
Button and illuminated display are in the grid cover frame Grid cover frame



Continuous red light up of illuminated display indicates a dirty filter Take of the front cover

- lake of the front cover plate, remove filter. Insert new or cleaned filter. Dirty filters can be cleaned, e.g. in a washing machine.
- Operate button for 3 seconds with a pencil or similar to turn off the display illumination
- Replace the front cover plate
- Never operate the system without a filter!

Ventilator with step switching, run-out time or humidity control: Button and illuminated display are in the electrics housing



Front cover plate

Technical data:

Connection Flow Rate Power Consumption per unit Measuring surface sound pressure level Options 80mm 30/ 60/ 100 m³/h from 5.2 W 24/ 35/ 44 dB

Motion sensor, moisture sensor \rightarrow only 60m³/h Split room \rightarrow Room 1 (40/60m³/h) Room 2 (20/40m³/h)



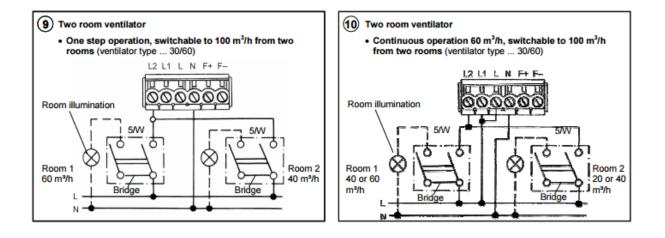


Option Split- Room Fan



Ventilate 2 rooms while using just 1 fan. You only need a second room fan set and you can Run ducting from the fan to the other room.

How to Control:







Daniel Reader daniel@rftgroup.nz 021 977 595

